

For Release: Thursday, October 03, 2024

Contact: Virginia Works

Economic Information & Analytics Division

(804)786-7496

LMI@virginiaworks.gov

Follow us on Twitter X: <u>@VirginiaLMI</u>.

Virginia's Latest Unemployment Insurance Weekly Initial Claims at 2,371; Continued Claims at 15,395

RICHMOND— Virginia Works announced today that 2,371 unemployment insurance weekly initial claims were filed during the week ending September 28, 2024, which is 16.9 percent lower than last week's 2,852 claims and 35.6 percent higher than the comparable week of last year (1,748). Nearly 82 percent of claimants self-reported an associated industry; of those reported, the top five industries (62 percent) were Manufacturing (296); Professional, Scientific, and Technical Services (263); Health Care and Social Assistance (222); Administrative and Support and Waste Management (206); and Retail Trade (164).

Continued weeks claims (15,395) were 3.5 percent higher than last week (14,880) and were 22.2 percent higher than the comparable week of last year (12,595). Nearly 93 percent of claimants self-reported an associated industry; of those reported, the top five industries (61 percent) were Professional, Scientific, and Technical Services (2,412); Administrative and Support and Waste Management (2,004); Manufacturing (1,598); Health Care and Social Assistance (1,449); and Retail Trade (1,213).

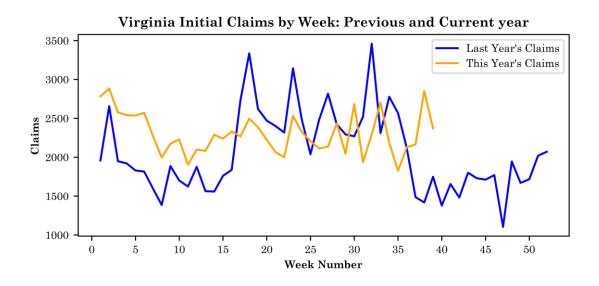
Significant Layoffs and Announcements are available at the following websites:

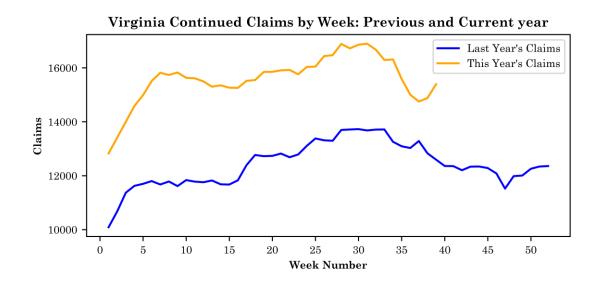
WARN Notices | Virginia Employment Commission

Announcements | Virginia Economic Development Partnership

Page 1 of 5

Initial Claims – Comparison of Unemployment Insurance Activity					
	Week Ending	Week Ending	Week Ending	Last Year	
	09/28/2024	09/21/2024	09/14/2024	09/30/2023	
Initial Claims	2,371	2,852	$2{,}164$	1,748	
Initial Change (%)	-481 (-16.9%)	+688 (+31.8%)	+35 (+1.6%)	+623 (+35.6%)	
Continued Claims	15,395	14,880	14,749	12,595	



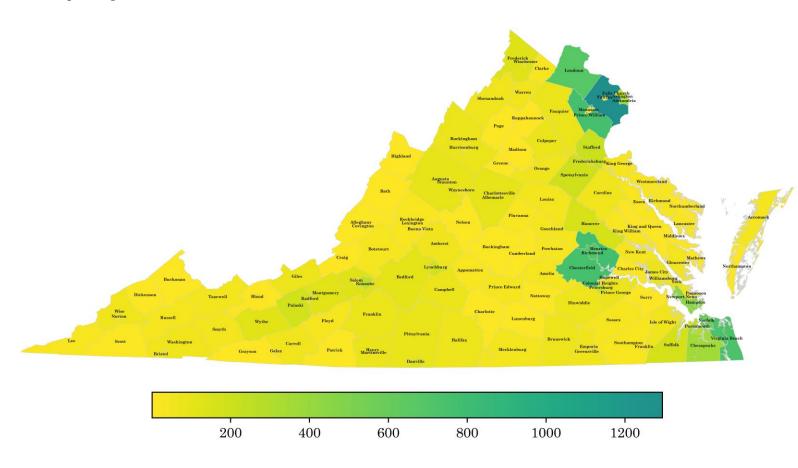


Virginia Continued Weeks Claimed

A person who has already filed an initial claim and who has experienced a week of unemployment files a continued claim to claim benefits for that week of unemployment. On a weekly basis, continued claims reflect a good approximation of the current number of insured unemployed workers filing for UI benefits, and are a good indicator of labor market conditions. While continued claims are not a leading indicator, they provide confirming evidence of the direction of the economy.

The color-coded map below shows the distribution of this week's continued claims for Virginia's counties and cities.

Yellow represents low numbers, while progressively darker shades transitioning from yellow to green and dark green signify increasing numbers of continued claims. The legend located at the bottom provides the color spectrum and its corresponding count of continued claims.



Initial Claims for All States

In the week ending September 28, the advance figure for seasonally adjusted initial claims was 225,000, an increase of 6,000 from the previous week's revised level. The previous week's level was revised up by 1,000 from 218,000 to 219,000. The advance number of actual initial claims under state programs, unadjusted, totaled 180,647 in the week ending September 28, a decrease of 1,066 (or 0.6 percent) from the previous week. The seasonal factors had expected a decrease of 5,692 (or 3.1 percent) from the previous week. There were 174,701 initial claims in the comparable week in 2023.

Initial State Claims (5 largest decreases) (Not Seasonally Adjusted)						
State	Initial Claims (this week)	Initial Claims (prior week)	Change			
Georgia	3,826	5,219	-1,393			
Florida	5,367	6,454	-1,087			
New Jersey	7,789	8,352	-563			
Texas	13,604	14,107	-503			
Virginia	2,364	2,852	-488			

Initial State Claims (5 largest increases) (Not Seasonally Adjusted)						
State	Initial Claims (this week)	Initial Claims (prior week)	Change			
Michigan	6,779	5,593	1,186			
California	38,904	37,950	954			
Washington	6,398	5,510	888			
Iowa	2,351	1,658	693			
Indiana	3,312	2,640	672			

All States Initial Weeks Claimed

An initial claim is a claim filed by an unemployed individual after a separation from an employer. The count of U.S. initial claims for unemployment insurance is a leading economic indicator because it is an indication of emerging labor market conditions in the country.

Below is a color-coded map illustrating the percentage change in initial claims from last week to this week across all states nationwide, derived from the latest U.S Department of Labor Weekly Claims News Release (https://www.dol.gov/ui/data.pdf). Green denotes a reduction in continued claims from last week, thus showing improvement, with progressively darker shades of green signifying greater improvement. Purple denotes an increase in continued claims from last week, thus showing deterioration, with progressively darker shades of purple signifying greater deterioration. Very light green, purple or white indicates minimal change from last week. The legend at the bottom provides the color spectrum along with its corresponding percentage value.

